

242L single door refrigerator, white with 4 tempered glass shelves, 4 full width door bins, fruit & vegetable crisper & a 3 star energy rating. Pair with WFM1700WE for extra storage



# **Product Details**

**FEATURES** 

**BENEFITS** 

# Reversible door Auto Defrost 4 x full-width door bins Fridge light R600a refrigerant better for the environment

Pigeon Pair with WFM1700WE for extra storage solutions Combining the 243L all refrigerator (WRM2400WE) with our 173L freezer (WFM1700WE) provides you with 416L of storage for your fresh and frozen goods.

### A place for everything

With 4 tempered glass shelves, 4 full-width door bins and a fruit & veg crisper, we've got plenty of space to store all of your fresh food and beverages.

Egg tray

Interior LED fridge light Convenient and efficient, the LED interior light allows you easier visibility of your food and drink.

Reversible door The door is reversible so that it may be positioned as either left or right hand side opening

R600a refrigerant More environmentally friendly

# **Specifications**

# PRODUCT PROFILE

Domestic warranty details (yrs)	2
Additional domestic warranty for the sealed refrigeration system only (yrs)	3
Refrigerator Type	vertical fridge
Exterior door finish	White
Handle design	integrated
Fridge door opening	reversible
Cooling system	cyclic
Refrigerant	R600a

### DIMENSIONS

Total height (mm)	1434
Total width (mm)	550
Cabinet width (mm)	550
Total depth (mm)	545
Depth door open 90degree (mm)	1050
Food Compartment Capacity (L) - AS/NZS 4474.1 2007 (IEC 62552- 2015) *	242
Total Capacity (L) - AS/NZS 4474.1 2007 (IEC 62552- 2015) *	242
Food compartment capacity (gross in litres)	243
Total Gross Capacity (L)	243
Total Net Capacity (L)	242

### ENERGY

### **REFRIGERATOR SYSTEM**



### ENERGY

Energy Star Rating - 3 AS/NZS 4474.1 2007 (IEC 62552- 2015) \*

Energy Consumption (kWh/year) - AS/NZS 4474.1 2007 (IEC 62552-2015) \*

Energy Star Rating AS/NZS 2.5 4474.2:2009

Energy consumption AS/NZS 4474.2:2009 (kWhr/yr) 241

175

# **REFRIGERATOR SYSTEM**

Controls	manual
Controls location	internal
Controls type	rotary


FOOD COMPARTMENT		CRISPERS			
SHELVING		Full width crisper 1			
Shelf material	glass				
LIGHTING		OTHER PROPERTIES			
Main light	LED	Other Properties-FOOD Egg tray			

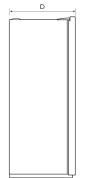
COMPARTMENT

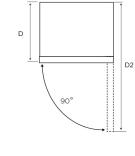


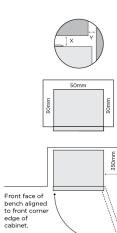
# Dimensions

WRB5004SC/WC WFB4204SC/WC WRB3504SA/WA WFB2804SA/WA WRM2400WE WFM1700WE









#### **Minimum Recommended Airspaces**

If you have a cupboard above the refrigerator with a rear gap of less than 100mm (Y), recommended minimum clearance at the top of the refrigerator increases from 30mm to 70mm (X).

Please note: Doors are designed to sit proud of cabinetry (not flush).

When positioned in a corner area, clearance of at least 350mm on the hinge side will allow the doors to open enough to enable the removal of the bins and shelves*z*.

Dimensions	Product Height (H)	Product Width (W)	Product Depth (D)	Product Depth (D2) (Door Open)	Airspace	Side - both	Тор	Behind
WRB5004SC/WC	1725	699	641	1360	WRB5004SC/WC	30	30	50
WFB4204SC/WC	1725	699	769	1360	WFB4204SC/ WC	30	30	50
WRB3504SA/WA	1746	595	700	1175	WRB3504SA/ WA	30	30	50
WFB2804SA/WA	1746	595	700	1175	WFB2804SA/ WA	30	30	50
WRM2400WE	1434	550	545	1050	WRM2400WE	30	30	50
WFM1700WE	1434	550	560	1065	WFM1700WE	30	30	50

#### IMPORTANT

These dimensions are a guide only. All measurements are in millimetres (mm). For complete installation instructions, refer to the manual provided with product. © 2021 Electrolux Home Products Pty Ltd. ABN 51 004 762 341. W\_DIM\_SD\_Oct21



# **Terms and Conditions**

### IMPORTANT

This is a guide of product dimensions only. For complete installation instructions, refer to the manual provided with product.

### **PRODUCT INFORMATION**

The descriptors and illustrations in this publication apply to the specific products and models described as at the date of issue. Under our policy of continuous productdevelopment, product specifications may change without notice. Prospective purchasers should therefore check with their retailer to ensure this publication correctly describes theproducts that are being offered for sale. All information supplied is to be used for general reference purposes only and is on the understanding that Electrolux Home Products PtyLtd (Australia) and Electrolux (NZ) Ltd (New Zealand) will not be liable for any loss, liability or damage of whatever kind arising as a result of reliance on such information. Colours ofproducts illustrated are as close as printing limitations allow. Electrolux will at all times comply with its obligations pursuant to law including Trade Practices (Australian Consumer Law) Act and Regulations.

#### WARRANTY

This warranty only applies to Appliances purchased and used in Australia or New Zealand and used in normal domestic applications and is in addition to (and does not exclude, restrict, or modify in any way) any non-excludable statutory warranties in Australia or New Zealand. All warranties are subject to the conditions set out in the warranty card accompanying the product when purchased.

### ELECTROLUX HOME PRODUCTS AUSTRALIA

telephone: 1300 363 640 fax: 1800 350 067 email: customercare@electrolux.com.au web: www.electrolux.com.au

### ELECTROLUX HOME PRODUCTS NEW ZEALAND telephone: 09 573 2230 fax: 09 573 2221 email: customercare@electrolux.co.nz web: www.electrolux.co.nz